

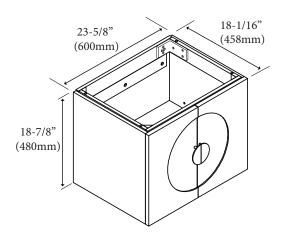
# Specification & Installation Guide

#### **Features**

- Wall hung 24" vanity: 18-7/8"(480mm)H x 18-1/16"(458mm)D x 23-5/8" (600mm)W
- •Furniture grade plywood layered with solid wood veneer and protected with several coats of polyurethane.
- Matching finish inside out
- •Two soft-close doors with European hardware
- · Handles: Polished chrome finish (Stainless steel finish optional)

#### **Finishes**

- Glossy White (GW)
- Walnut (WA)



#### Top/Basin options

- $\bullet$  White or soft Grey Quartzstone  $^{\scriptscriptstyle TM}$  top & white under mount ceramic basin
- Glossy White X-Stone top/basin
- Ceramic basin
- Tempered glass top/basin
- Glossy or Matte White X-Stone flat top
- Glossy White or Walnut wood countertop

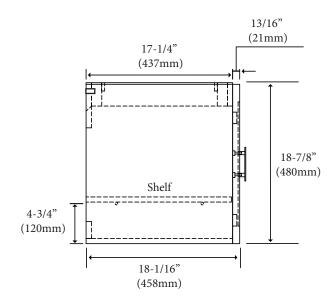
#### **Package Dimension**

26" x 22" x 23"

#### **Gross Weight**

43 lbs / 19.55 kgs

**SIDE VIEW** 



01 | Page

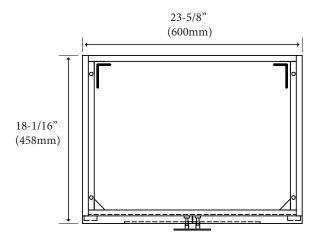
For clarification, please contact Madeli Customer Care at (800)-819-6988 or (305)-718-8817 Ext. 1 All dimensions are approximate and subject to standard tolerance. Specifications subject to change without prior notice.

All Rights Reserved - 2014

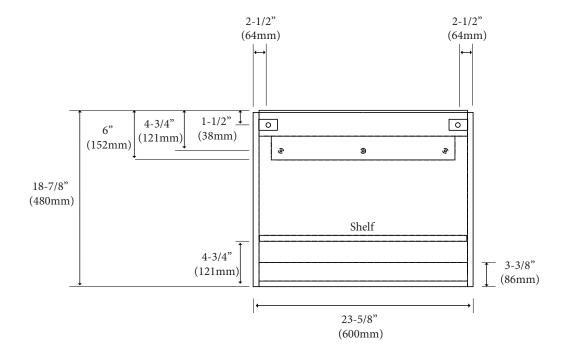


# Specification & Installation Guide

**TOP VIEW** 



#### **BACK VIEW**

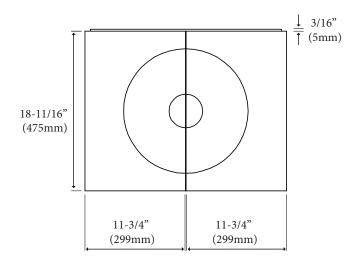


02 | Page



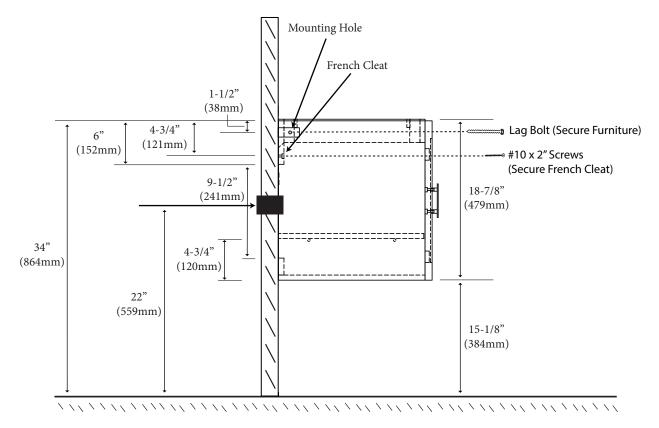
# Specification & Installation Guide

#### FRONT VIEW



#### **TYPICAL INSTALLATION**

The typical dimensions shown will result in vanity cabinet height of 34" (864mm). Depending on the countertop selected, the total height will vary from 34-9/16" (878mm) to 36-9/16" (929mm). If alternate heights are desired, adjust the rough-in and backing material heights using the dimensions provided.



03 | Page

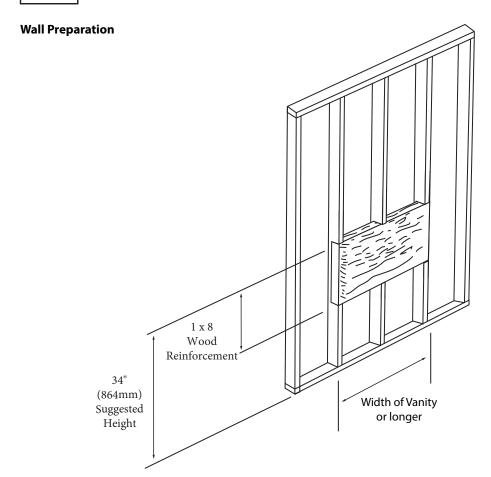


# Specification & Installation Guide

### **INSTALLATION INSTRUCTIONS**

Item	French Cleat	#10 x 2" Screws	Anchors	Lag Bolt	Silicone (not included)
Qty.	1	3	3	3	1
	000000000000000000000000000000000000000	( <del>)</del>			SILICONE

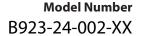
STEP 1



04 | Page

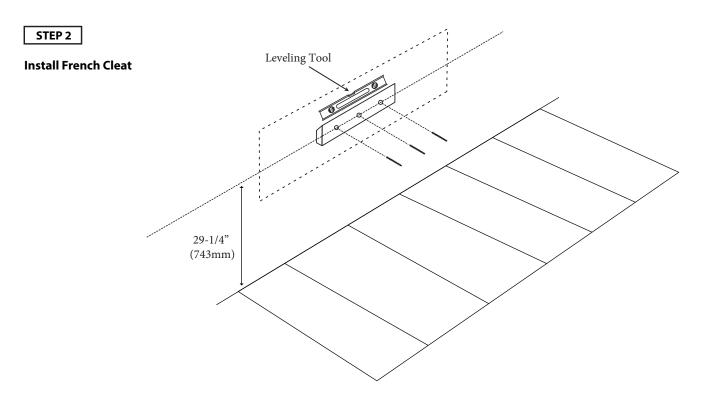
For clarification, please contact Madeli Customer Care at (800)-819-6988 or (305)-718-8817 Ext. 1 All dimensions are approximate and subject to standard tolerance. Specifications subject to change without prior notice.

All Rights Reserved - 2014

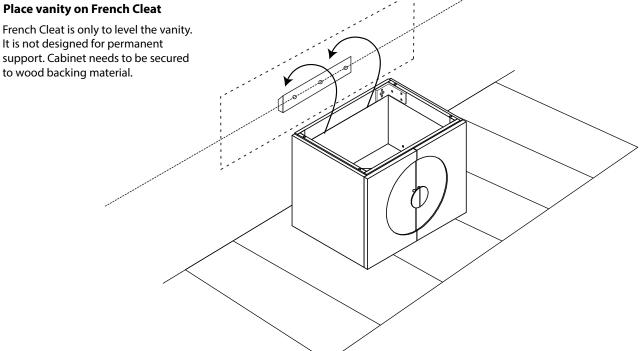




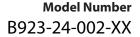
# Specification & Installation Guide



STEP 3

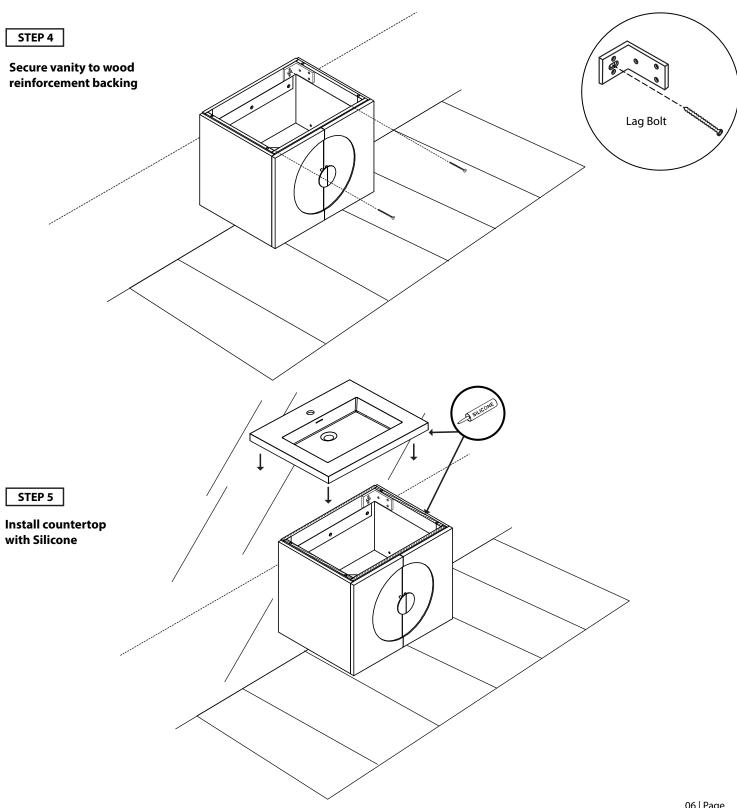


05 | Page





# Specification & Installation Guide



06 | Page