

Model Number B710-48D-001-XX-XX

Encore - 48D

Features

- Free Standing 48D vanity: 34" (864mm)H x 22"(560mm)D x 47-5/8" (1210mm)W
- Furniture grade plywood layered with solid wood veneer and protected with several coats of polyurethane.
- Matching finish inside out.
- Two doors with soft-close hardware.
- Two interior drawer with full-extension soft-close hardware.
- Three side drawers with full-extension soft-close hardware.
- 5" center-to-center pre-drilled holes for handles.
- Handles furnished separately for field installation.
- Handle finish options: polished chrome (PC), brushed nickel (BN), polished nickel (PN), matte black (MB) and satin brass (SB)

Colors/Finishes

- Brandy (BR)
- Matte White (MW)
- Studio Grey (TG)

Specification & Installation Guide

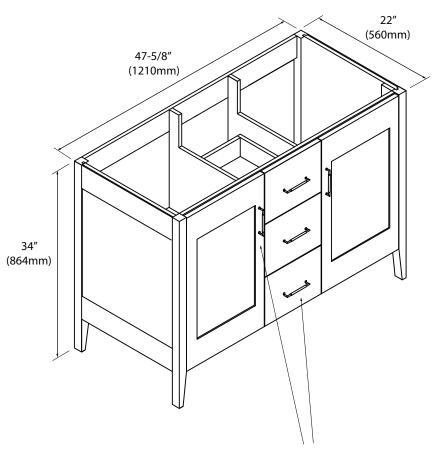
Top/Basin options

- Glossy White X-Stone 2"H top/basin
- Glossy White X-Stone 4-1/2" H Trough sink
- Quartzstone 3/4"H countertop with undermount ceramic basin

Package Dimensions 52" x 26" x 36"

Weight 170 lbs/77 kgs.





01 | Page

For clarification, please contact Madeli Customer Care at (800)-819-6988 or (305)-718-8817 Ext. 1 or service@madeli.com All dimensions are approximate and subject to standard tolerance. Specifications subject to change without prior notice.

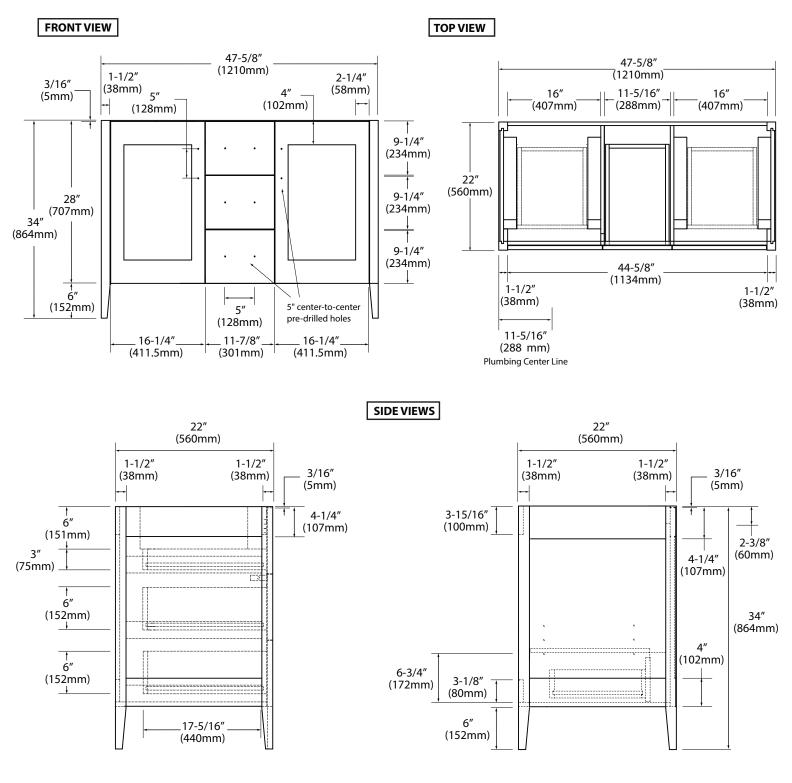
Handles furnished separately for field installation.

(5" center-to-center pre-drilled holes)



Encore - 48D

Specification & Installation Guide



02 | Page

For clarification, please contact Madeli Customer Care at (800)-819-6988 or (305)-718-8817 Ext. 1 or service@madeli.com All dimensions are approximate and subject to standard tolerance. Specifications subject to change without prior notice.

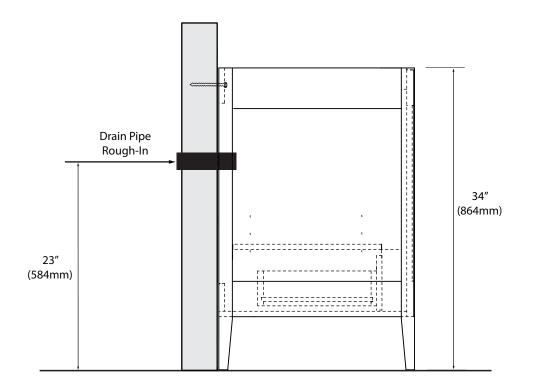


Model Number B710-48D-001-XX-XX

Encore - 48D

Specification & Installation Guide

ROUGH-IN DIMENSIONS



For clarification, please contact Madeli Customer Care at (800)-819-6988 or (305)-718-8817 Ext. 1 or service@madeli.com All dimensions are approximate and subject to standard tolerance. Specifications subject to change without prior notice. 03 | Page



Model Number B710-48D-001-XX-XX

Encore - 48D

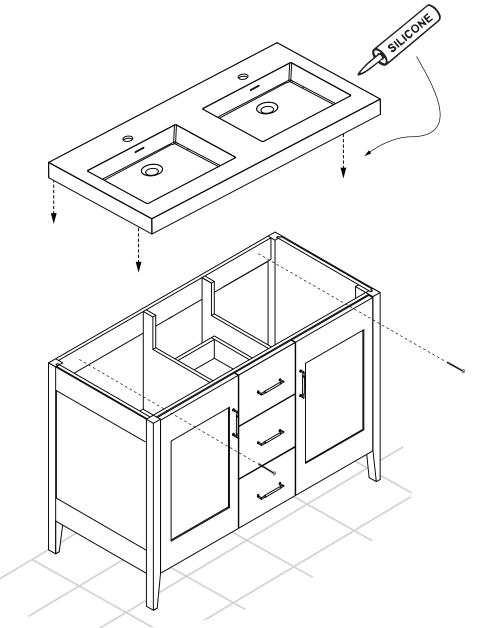
Specification & Installation Guide

CABINET PLACEMENT & INSTALLATION - SECURE CABINET TO WALL

1) Level cabinet in position

2) Secure cabinet with screws in drywall studs

3) Install countertop with silicone



04 | Page

For clarification, please contact Madeli Customer Care at (800)-819-6988 or (305)-718-8817 Ext. 1 or service@madeli.com All dimensions are approximate and subject to standard tolerance. Specifications subject to change without prior notice.