

#### Features

- Wall hung 48" vanity : 24-3/8"(620mm)H x 18"(458mm)D x 47-5/8" (1210mm)W
- Furniture grade plywood layered with solid wood veneer and protected with several coats of polyurethane (No particle board or MDF used).
- Matching finish inside out
- Two fully adjustable drawers with full-extension soft-close European hardware.
- Bottom drawer includes adjustable tempered glass dividers

# Specification & Installation Guide

### **Top/Basin options**

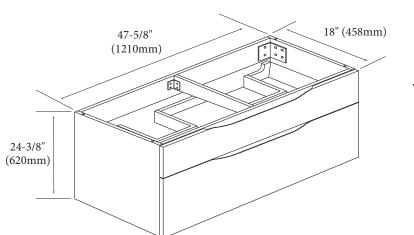
- Quartzstone<sup>™</sup> top & White ceramic basin
- Glossy White X-Stone top/basin
- Glossy or Matte White X-Stone flat countertop

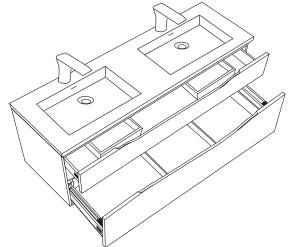
#### **Package Dimensions**

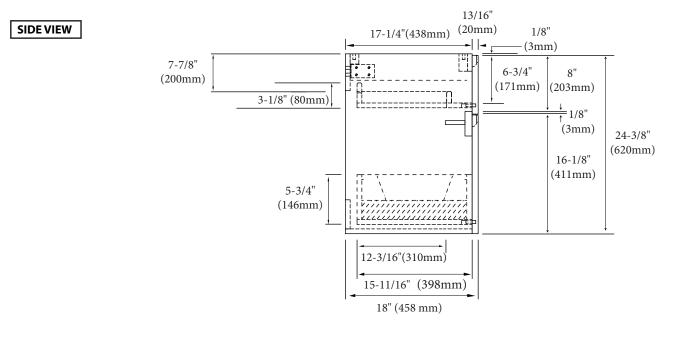
52" x 22"x 27"

#### Weight

123 lbs. / 55.91 kgs





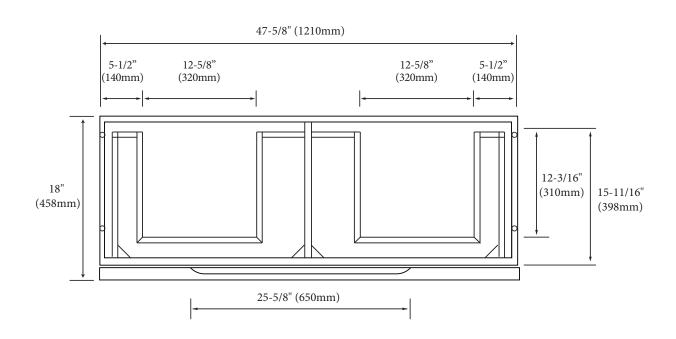


01 | Page

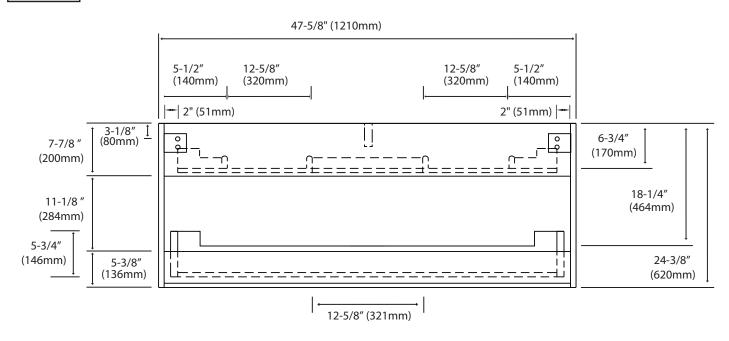


# Specification & Installation Guide

### **TOP VIEW**



**BACK VIEW** 

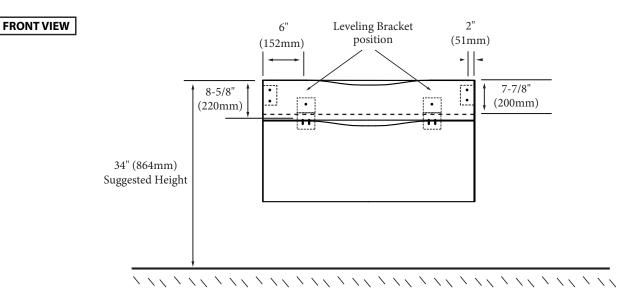


Rev. 01/01/2021

For clarification, please contact Madeli Customer Care at (800)-819-6988 or (305)-718-8817 Ext. 1

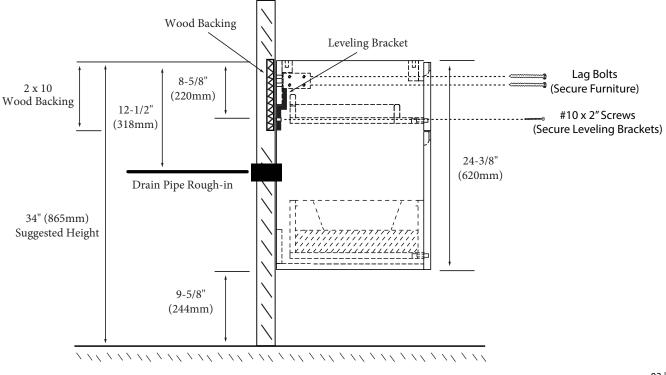


# Specification & Installation Guide



### TYPICAL INSTALLATION

The typical dimensions shown will result in vanity cabinet height of 34" (864mm). Depending on the countertop selected, the total height will vary from 35-1/4" (895mm) to 36-1/2" (927mm). For above-counter vessels with typical heights between 4" and 6", it is suggested to lower the cabinet to 31" (785mm). If alternate heights are desired, adjust the rough-in and backing material heights using the dimensions provided.



03 | Page

Rev. 01/01/2021



# Specification & Installation Guide

### INSTALLATION INSTRUCTIONS

ltem	Leveling Bracket	#10 x 2″ Screws	Anchors	Lag Bolt 5/16 x 2-1/2″	Silicone (not included)
Qty.	2	4	8	8	1
		(+)(+)			SILICONE

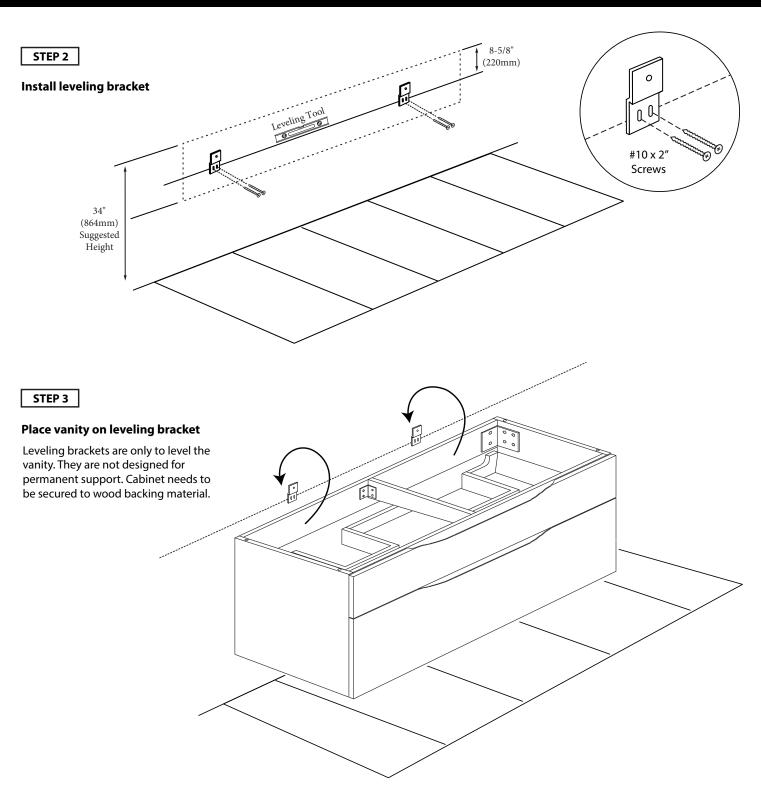
STEP 1 Wall Preparation

04 | Page

Rev. 01/01/2021



Specification & Installation Guide



Rev. 01/01/2021



### Model Number B100-48D-022-XX

## Bolano - 48" Double Bowl

Specification & Installation Guide

