

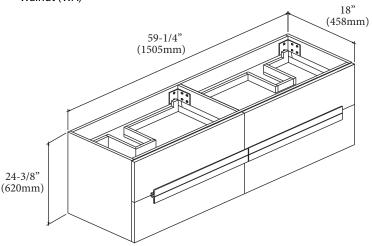
# Specification & Installation Guide

#### **Features**

- Wall hung 60" Double Bowl vanity : 24-3/8" (620mm) H x 18"(458mm)D x 59-1/4" (1505mm)W
- Furniture grade plywood layered with solid wood veneer and protected with several coats of polyurethane (No particle board or MDF used).
- Matching finish inside out
- Four fully adjustable drawers with full-extension soft-close European hardware.
- Drawers include adjustable tempered glass dividers and retainers.

### **Colors/Finishes**

- Ash Grey (AG)
- Glossy White (GW)
- Walnut (WA)



### **Top/Basin options**

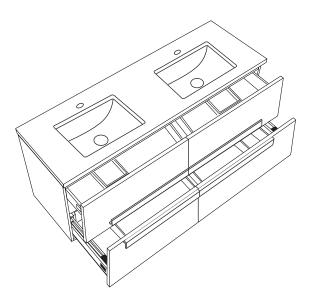
- White , Soft Grey or White Carrara Quartzstone™ top & white under mount ceramic basin
- Glossy White X-Stone top/basin
- Glossy or Matte White X-Stone flat countertop

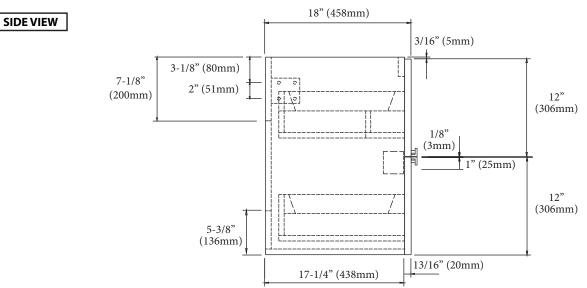
### **Package Dimensions**

63" x 22"x 28"

#### Weight

168 lbs. / 76 kgs





01 | Page

Rev. 043018

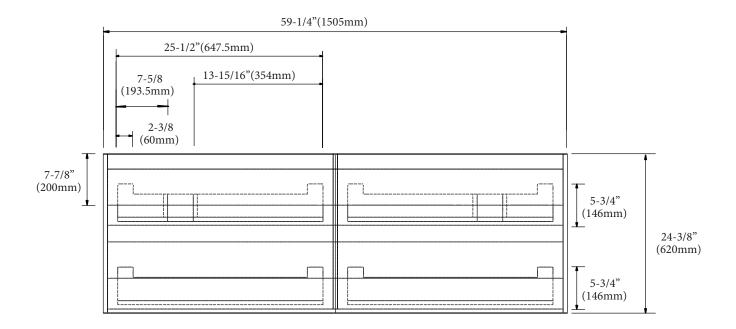
For clarification, please contact Madeli Customer Care at (800)-819-6988 or (305)-718-8817 Ext. 1



# Specification & Installation Guide

### **TOP VIEW** 11-7/8" 11-7/8" Œ (300mm) (300mm) 59-1/4"(1505mm) 9-7/8" (250mm) 9-7/8" 4" (100mm) 4" (100mm) (250mm) 10-5/8" (270mm) 18" 15-3/8" (392mm) (458mm) 3/4" (19mm) 1/8" (5mm) 23-11/16" (601mm) 23-11/16" (601mm)

### **BACK VIEW**

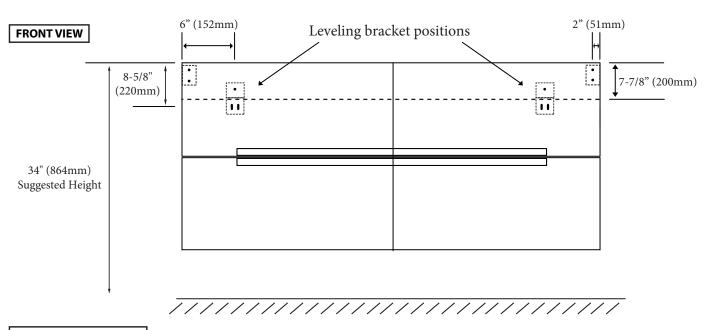


02 | Page

For clarification, please contact Madeli Customer Care at (800)-819-6988 or (305)-718-8817 Ext. 1 All dimensions are approximate and subject to standard tolerance. Specifications subject to change without prior notice.

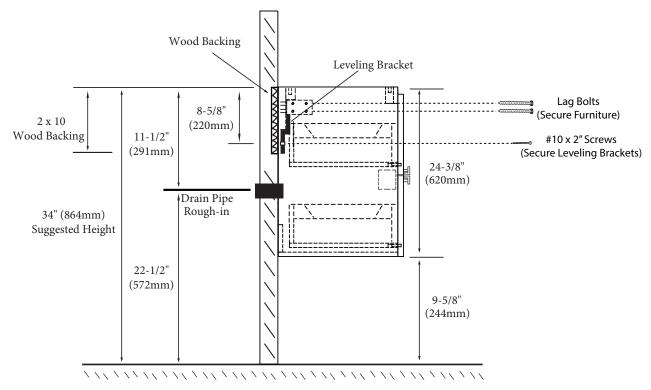


## Specification & Installation Guide



### **TYPICAL INSTALLATION**

The typical dimensions shown will result in vanity cabinet height of 34" (864mm). Depending on the countertop selected, the total height will vary from 35-1/4" (895mm) to 36-1/2" (927mm). For above-counter vessels with typical heights between 4" and 6", it is suggested to lower the cabinet to 31" (785mm). If alternate heights are desired, adjust the rough-in and backing material heights using the dimensions provided.



03 | Page

For clarification, please contact Madeli Customer Care at (800)-819-6988 or (305)-718-8817 Ext. 1 All dimensions are approximate and subject to standard tolerance. Specifications subject to change without prior notice.

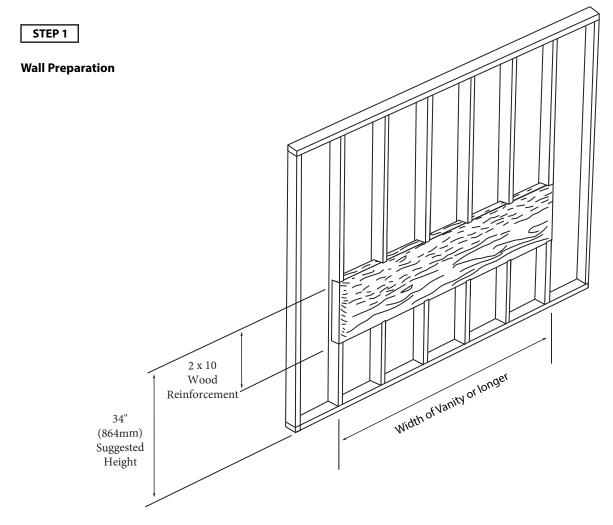
All Rights Reserved - 2017



# Specification & Installation Guide

### **INSTALLATION INSTRUCTIONS**

Item	Leveling Bracket	#10 x 2" Screws	Anchors	Lag Bolt 5/16 x 2-1/2"	Silicone (not included)
Qty.	2	4	8	8	1
		( <del>)</del>			SILICONE



04 | Page

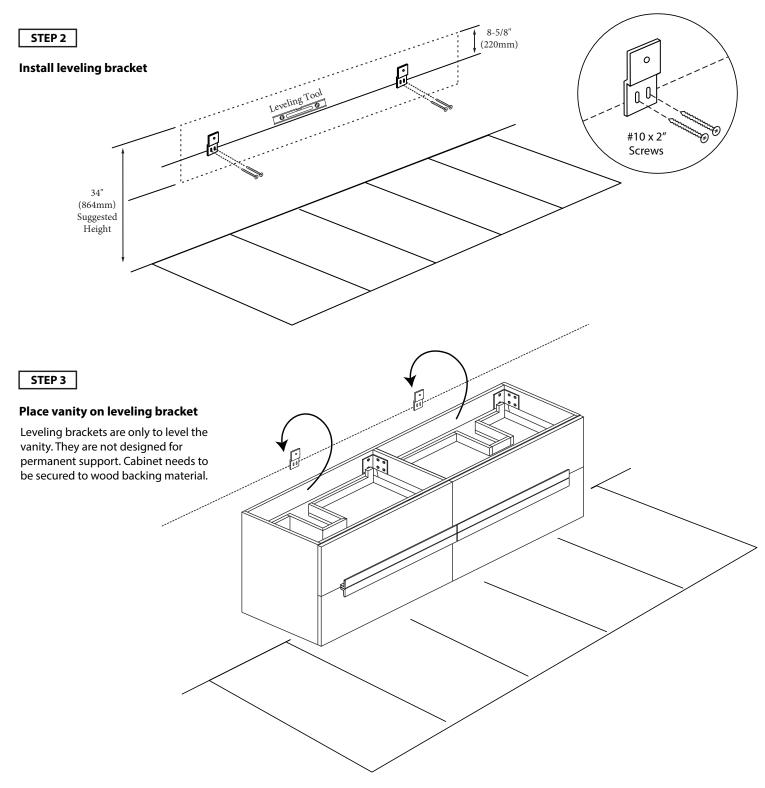
For clarification, please contact Madeli Customer Care at (800)-819-6988 or (305)-718-8817 Ext. 1

All dimensions are approximate and subject to standard tolerance. Specifications subject to change without prior notice.





# Specification & Installation Guide



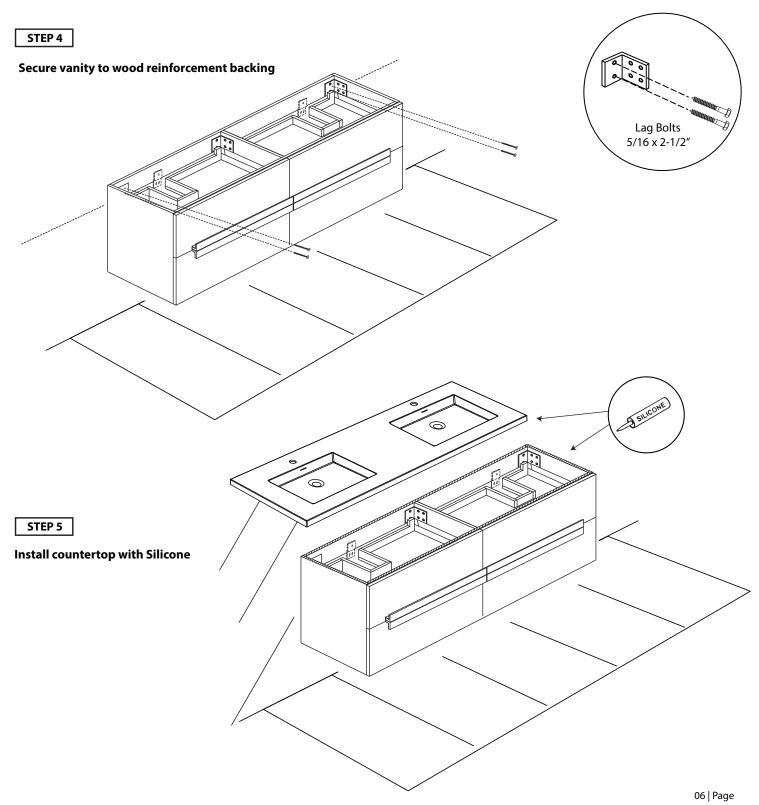
05 | Page

For clarification, please contact Madeli Customer Care at (800)-819-6988 or (305)-718-8817 Ext. 1 All dimensions are approximate and subject to standard tolerance. Specifications subject to change without prior notice.





# Specification & Installation Guide



For clarification, please contact Madeli Customer Care at (800)-819-6988 or (305)-718-8817 Ext. 1

All dimensions are approximate and subject to standard tolerance. Specifications subject to change without prior notice.