

# Specification & Installation Guide

#### **Features**

- Wall hung 48" vanity: 28"(712mm)H x 22"(560mm)D x 47-5/8" (1210mm)W
- Furniture grade plywood layered with solid wood veneer and protected with several coats of polyurethane (No particle board or MDF used)
- · Matching finish inside out

22'

- Two fully adjustable drawers with full-extension soft-close European hardware
- · Drawers include adjustable tempered glass dividers and retainers

#### Colors/Finishes

• Ash Grey (AG)
• Glossy White (GW)
• Walnut (WA)

47-5/8"
(1210mm)

15/16" (33mm)

12-3/4"
(323mm)

12-3/4"
(323mm)

#### **Top/Basin options**

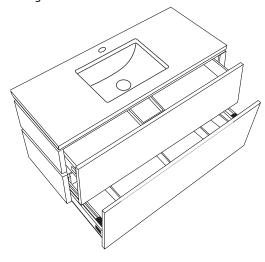
- White, Soft Grey or White Carrara Quartzstone<sup>™</sup> top & White ceramic basin
- Glossy White X-Stone top/basin
- Glossy or Matte White X-Stone flat countertop
- · Tempered glass top and ceramic basin

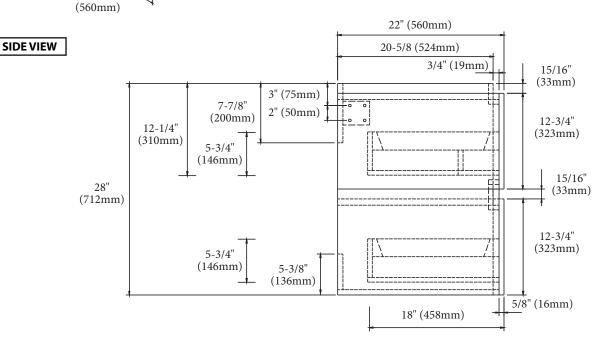
#### **Package Dimensions**

52" x 26" x 30"

#### Weight

187 lbs. / 85kgs





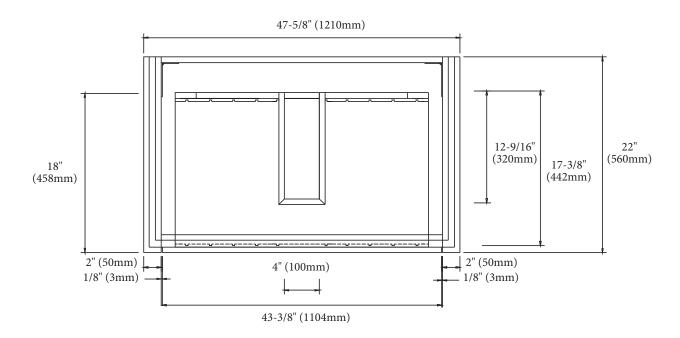
01 | Page

For clarification, please contact Madeli Customer Care at (800)-819-6988 or (305)-718-8817 Ext. 1

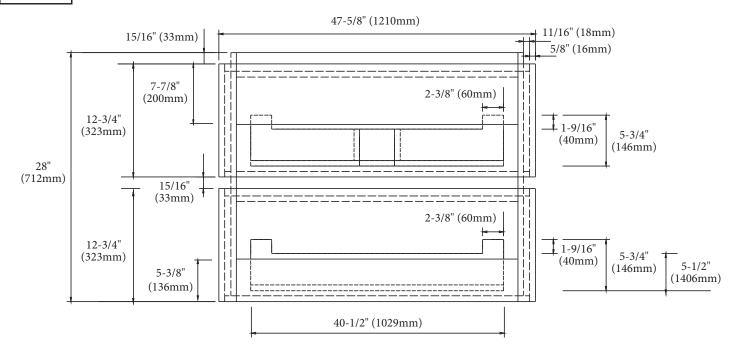


# Specification & Installation Guide

### **TOP VIEW**



#### **BACK VIEW**



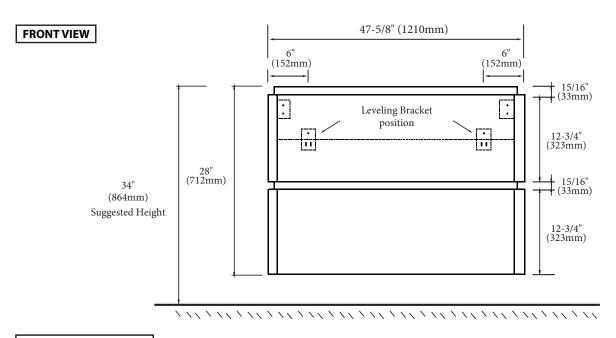
02 | Page

For clarification, please contact Madeli Customer Care at (800)-819-6988 or (305)-718-8817 Ext. 1

All dimensions are approximate and subject to standard tolerance. Specifications subject to change without prior notice.

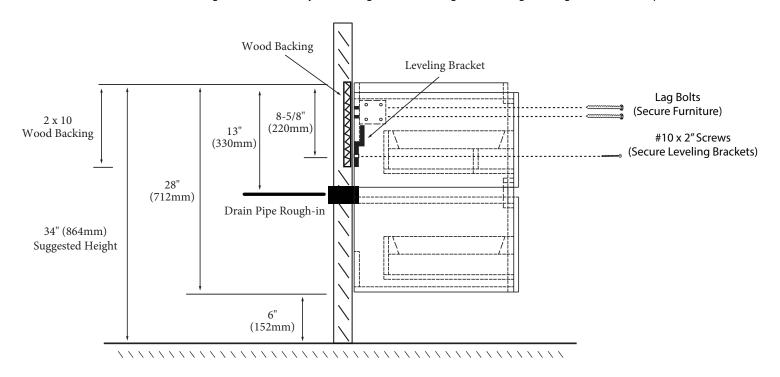


## Specification & Installation Guide



### TYPICAL INSTALLATION

The typical dimensions shown will result in vanity cabinet height of 34" (864mm). Depending on the countertop selected, the total height will vary from 35-1/4" (895mm) to 36-1/2" (927mm). For above-counter vessels with typical heights between 4" and 6", it is suggested to lower the cabinet to 31" (785mm). If alternate heights are desired, adjust the rough-in and backing material heights using the dimensions provided.



03 | Page

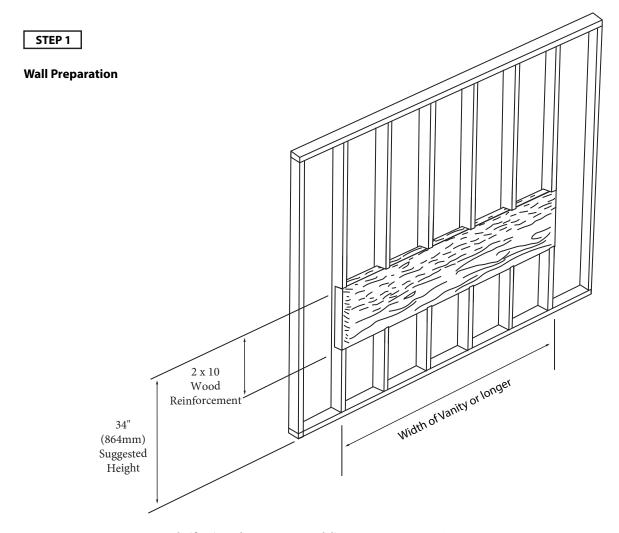
For clarification, please contact Madeli Customer Care at (800)-819-6988 or (305)-718-8817 Ext. 1 All dimensions are approximate and subject to standard tolerance. Specifications subject to change without prior notice.



# Specification & Installation Guide

### **INSTALLATION INSTRUCTIONS**

Item	Leveling Bracket	#10 x 2" Screws	Anchors	Lag Bolt 5/16 x 2-1/2"	Silicone (not included)
Qty.	2	4	8	8	1
		( <del>)</del>			SILICONE

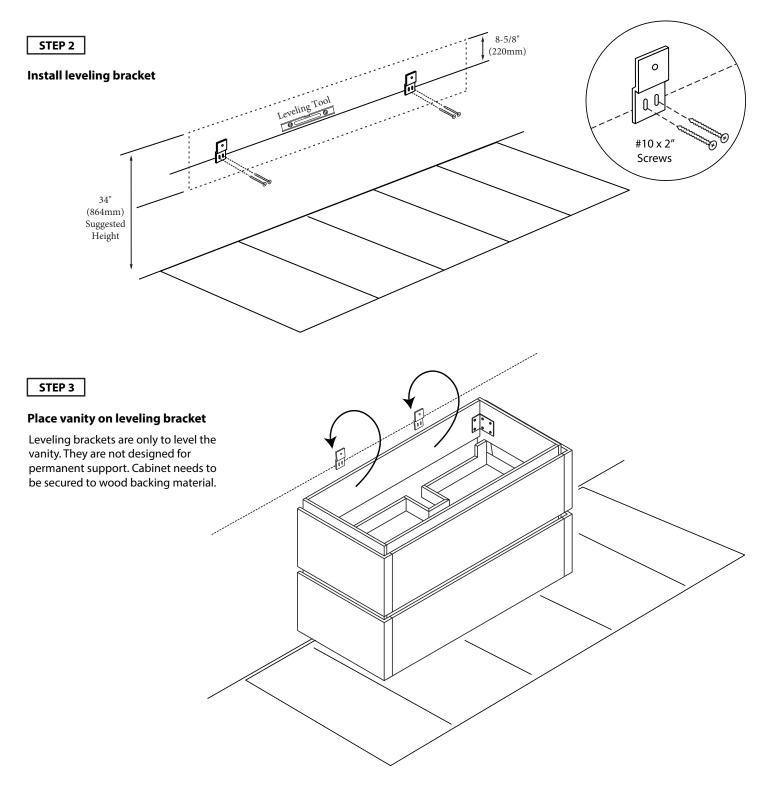


04 | Page

For clarification, please contact Madeli Customer Care at (800)-819-6988 or (305)-718-8817 Ext. 1 All dimensions are approximate and subject to standard tolerance. Specifications subject to change without prior notice.



# Specification & Installation Guide



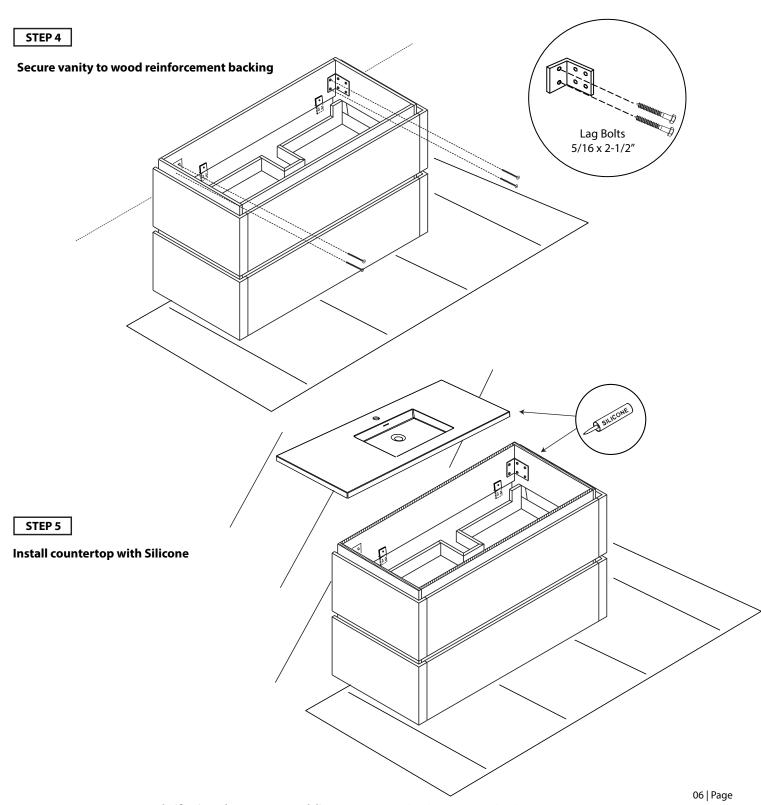
05 | Page

For clarification, please contact Madeli Customer Care at (800)-819-6988 or (305)-718-8817 Ext. 1 All dimensions are approximate and subject to standard tolerance. Specifications subject to change without prior notice.





# Specification & Installation Guide



For clarification, please contact Madeli Customer Care at (800)-819-6988 or (305)-718-8817 Ext. 1

All dimensions are approximate and subject to standard tolerance. Specifications subject to change without prior notice.